PORT AUTHORITY NY NJ

PANYNJ Noise Complaints Report

November 2023

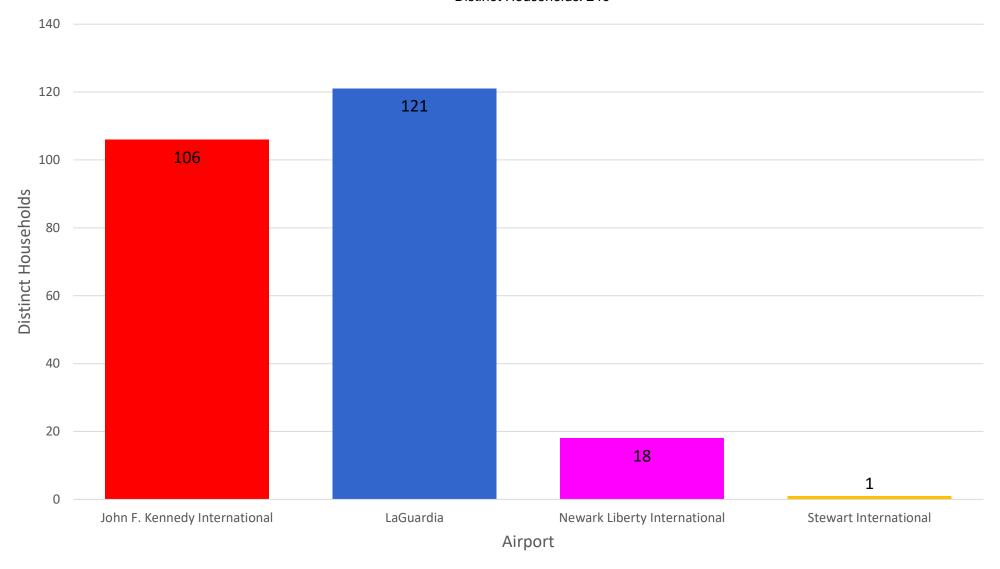
Noise Complaints Received Via PlaneNoise System



Number of Households by Airport - November 2023

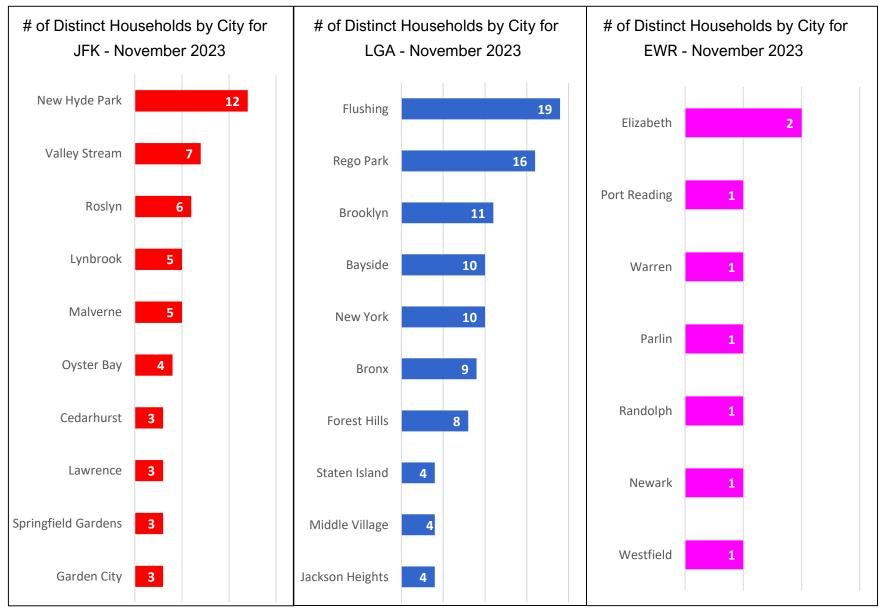
MONTHLY - Total Households/Airport

Noise Event Date Range: Nov 01 2023 to Nov 30 2023 Distinct Households: 246





Households Statistics, by Location* - November 2023



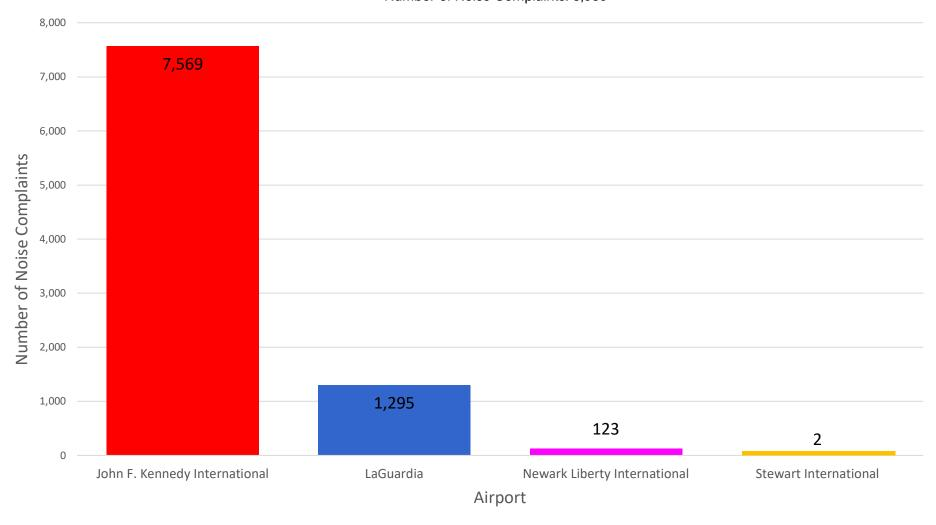
^{*}Top 10 Locations



Number of Complaints by Airport - November 2023

MONTHLY – Complaints by Airport

Noise Event Date Range: Nov 01 2023 to Nov 30 2023 Number of Noise Complaints: 8,989

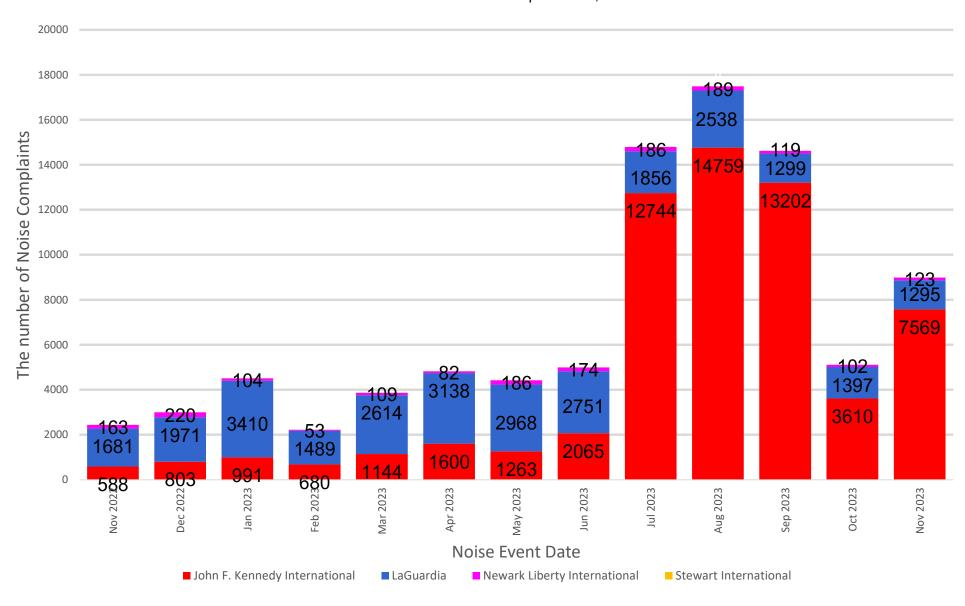


Note: Of the 8,989 complaints, 7,914 (88 %) were submitted by 10 Households



13-Month Overview: Number of Complaints by Airport

MONTHLY – Complaints – By Airport Noise Event Date Range: Nov 01 2022 to Nov 30 2023 The number of Noise Complaints: 91,313





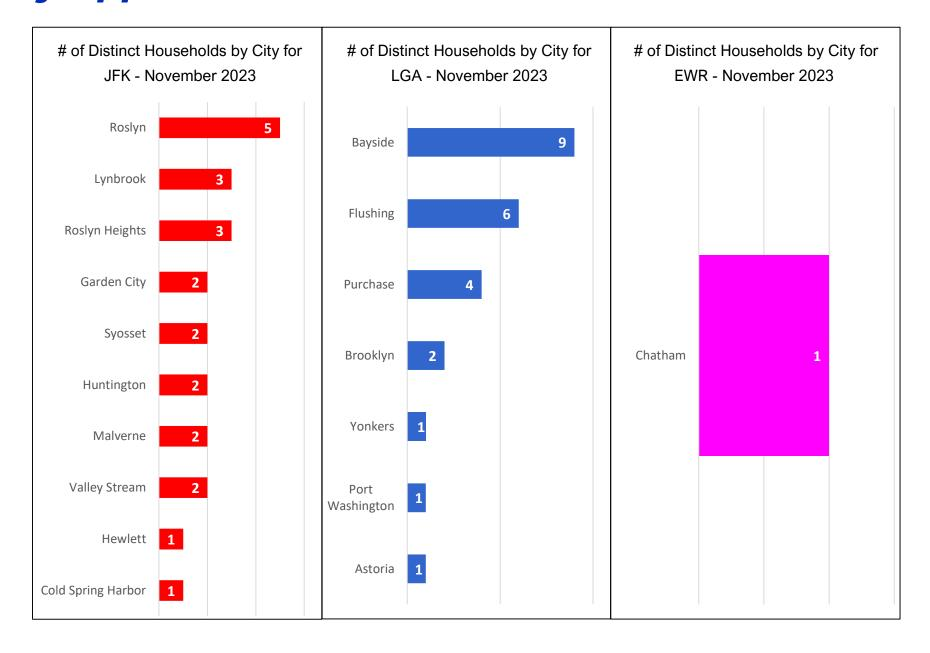
Noise Complaints Received Via Third-Party App(s)

Notes:

- Third-party app(s) complaints are those that are sent by an external system into the Port Authority's PlaneNoise system, i.e. complaints that come in through a paid service/app and are not filed by the user filling-in the web form.
- 2. Complaints from Third-party app(s) are kept and stored in the same database as complaints recieved through Port Authority PlaneNoise system.
- 3. While in the same database, data is compiled and reported a) for each individual noise source, and, b)



Third-Party App Households Locations* - November 2023



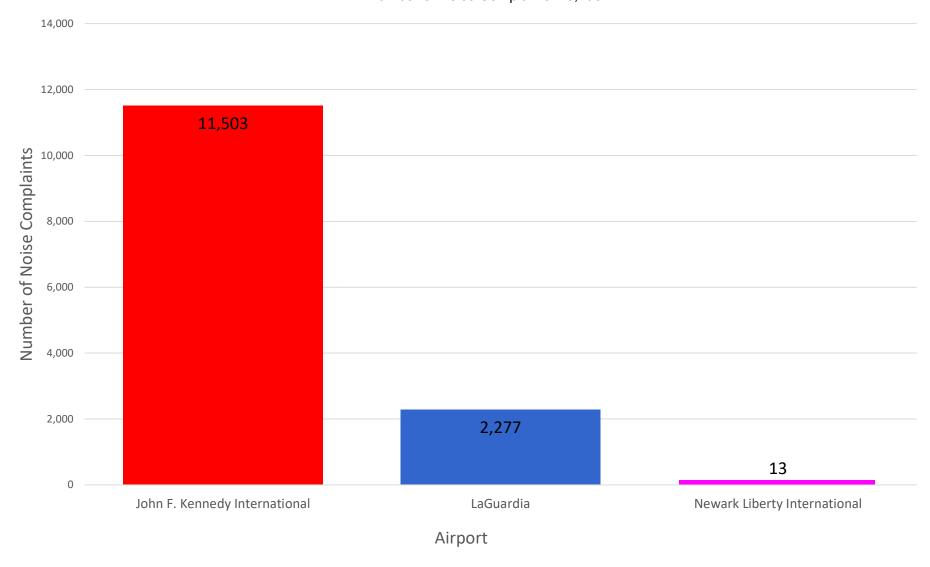




Third-Party App Complaints by Airport - November 2023

MONTHLY - Complaints by Airport (via 3rd Party App)

Noise Event Date Range: Nov 01 2023 to Nov 30 2023 Number of Noise Complaints: 13,793



Note: Of the 13,793 complaints, 12,370 (90 %) were submitted by 10 Households



Total No. of Complaints and Households - All Airports

Month	PA PlaneNoise (Complaints/Households)	3rd Party App (Complaints/Households)			
November 2022	2,433 / <mark>250</mark>	17,974 / <mark>74</mark>			
December 2022	2,995 / <mark>198</mark>	17,969 / <mark>68</mark>			
January 2023	4,507 / <mark>261</mark>	21,458 / <mark>70</mark>			
February 2023	2,223 / <mark>248</mark>	17,804 / <mark>70</mark>			
March 2023	3,867 / <mark>229</mark>	20,179 / 67			
April 2023	4,822 / <mark>378</mark>	22,374 / <mark>80</mark>			
May 2023	4,419 / <mark>332</mark>	19,159 / <mark>76</mark>			
June 2023	4,996 / <mark>457</mark>	19,865 / <mark>90</mark>			
July 2023	14,789 / <mark>371</mark>	19,071 / <mark>83</mark>			
August 2023	17,490 / <mark>486</mark>	17,482 / <mark>78</mark>			
September 2023	14,623 / <mark>421</mark>	18,333 / 67			
October 2023	5,111 / <mark>382</mark>	14,918 / 67			
November 2023	8,989 / <mark>246</mark>	13,793 / 64			

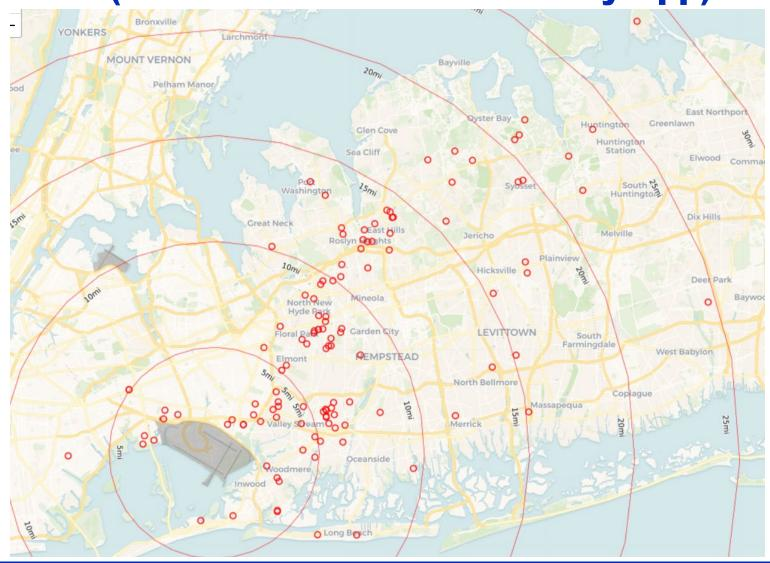


Total No. of Complaints - JFK, LGA, EWR

Month	JFK Complaints		LGA Complaints			EWR Complaints			
	PA PlaneNoise	3rd Party App	Total	PA PlaneNoise	3rd Party App	Total	PA PlaneNoise	3rd Party App	Total
Nov 2022	588	11,818	12,406	1,681	5,805	7,486	163	351	514
Dec 2022	803	12,709	13,512	1,971	4,932	6,903	220	328	548
Jan 2023	991	14,204	15,195	3,410	7,054	10,464	104	200	304
Feb 2023	680	12,693	13,373	1,489	4,930	6,419	53	181	234
Mar 2023	1,144	14,512	15,656	2,614	5,667	8,281	109	0	109
Apr 2023	1,600	15,400	17,000	3,138	6,974	10,112	82	0	82
May 2023	1,263	14,058	15,321	2,968	5,100	8,068	186	1	187
Jun 2023	2,065	14,129	16,194	2,751	5,727	8,478	174	9	183
Jul 2023	12,744	13,390	26,134	1,856	5,669	7,525	186	12	198
Aug 2023	14,759	12,802	27,561	2,538	4,610	7,148	189	70	259
Sep 2023	13,202	16,088	29,290	1,299	2,227	3,526	119	18	137
Oct 2023	3,610	12,314	15,924	1,397	2,578	3,975	102	26	128
Nov 2023	7,569	11,503	19,072	1,295	2,277	3,572	123	13	136

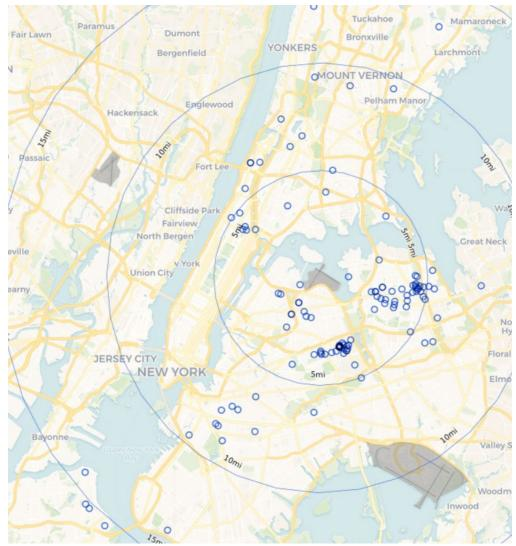


November 2023 JFK Households Location Map (PA PlaneNoise & Third-Party App)





November 2023 LGA Households Location Map (PA PlaneNoise & Third-Party App)





November 2023 EWR Households Location Map (PA PlaneNoise & Third-Party App)

