## **PANYNJ Noise Complaints Report**

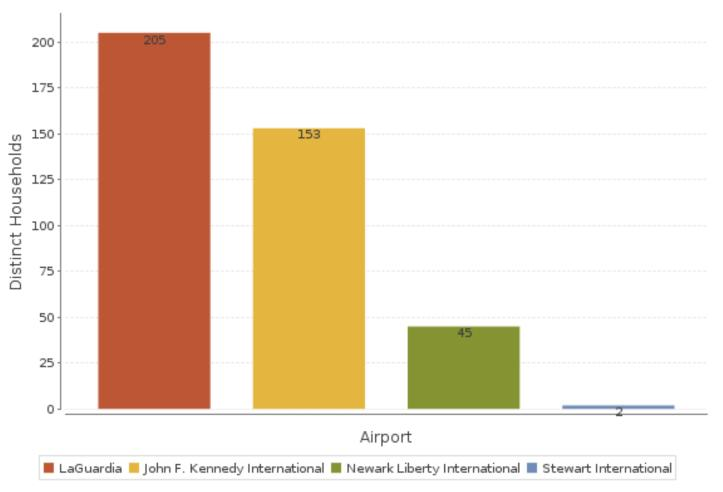
October 2018

## Noise Complaints Received Via PlaneNoise System

### Households Statistics, by Airport - October 2018

### MONTHLY - Total Households/Airport

Noise Event Date>='Oct 01 2018 00:00' and Noise Event Date<='Oct 31 2018 23:59'
Distinct Households: 405

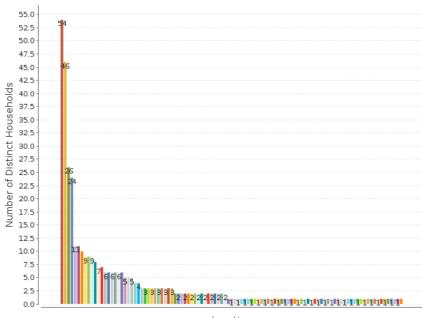


### Households Statistics, by City - October 2018

#### MONTHLY - Distinct Households/City

Noise Event Date>='Oct 01 2018 00:00' and Noise Event Date<='Oct 31 2018 23:59'

Number of Distinct Households: 405



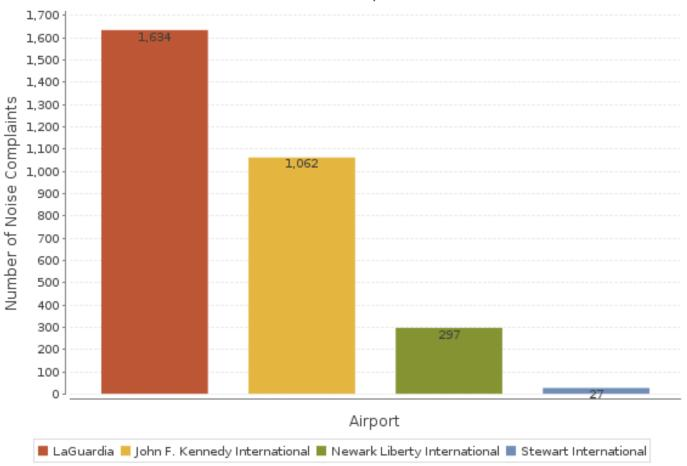
Location



### Complaints Statistics, by Airport – October 2018

#### MONTHLY - Complaints by Airport

Noise Event Date>='Oct 01 2018 00:00' and Noise Event Date<='Oct 31 2018 23:59'
Number of Noise Complaints: 3,020

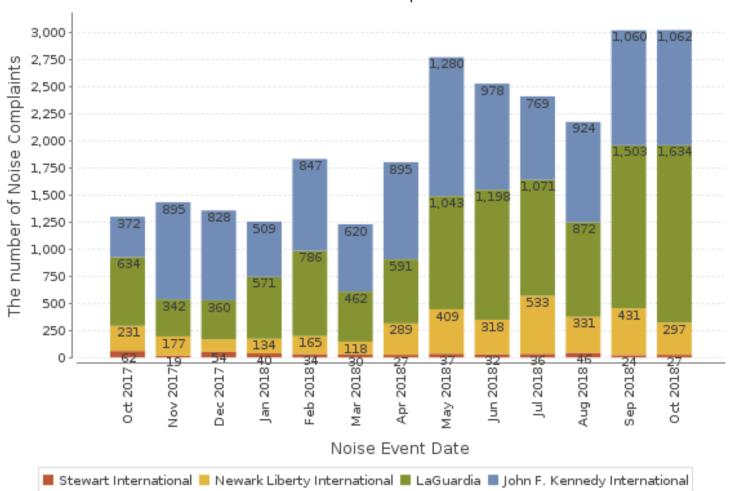


Note: Of the 3,020 complaints, approx. 1490 (49%) were made by 10 Households

### Comparing Complaints Statistics – 13 Months, 4 Airports

#### MONTHLY - Complaints - By Airport

Noise Event Date>='Oct 01 2017 00:00' and Noise Event Date<='Oct 31 2018 23:59'
The number of Noise Complaints: 26,122



## Noise Complaints Received Via Third-Party App(s)

#### Notes:

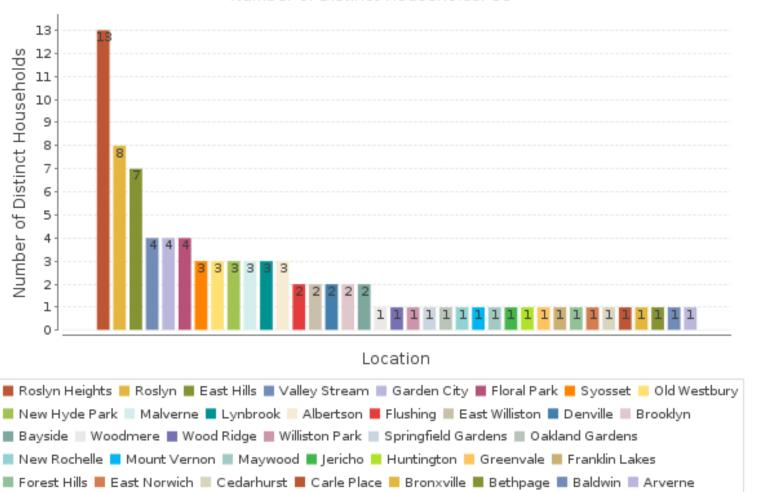
- 1. Third-party app(s) complaints are those that are sent by an external system into the Port Authority's PlaneNoise system, i.e. complaints that come in through a paid service/app and are not filed by the user filling-in the webform.
- 2. Complaints from Third-party app(s) are kept and stored in the same database as complaints received through Port Authority PlaneNoise system.
- 3. While in the same database, data is compiled and reported a) for each individual noise complaint source, and, b) as a combination of all complaint sources.

## Third-Party App Households Locations, by City –October 2018

#### MONTHLY - Distinct Households/City (via 3rd Party App)

Noise Event Date>='Oct 01 2018 00:00' and Noise Event Date<='Oct 31 2018 23:59'

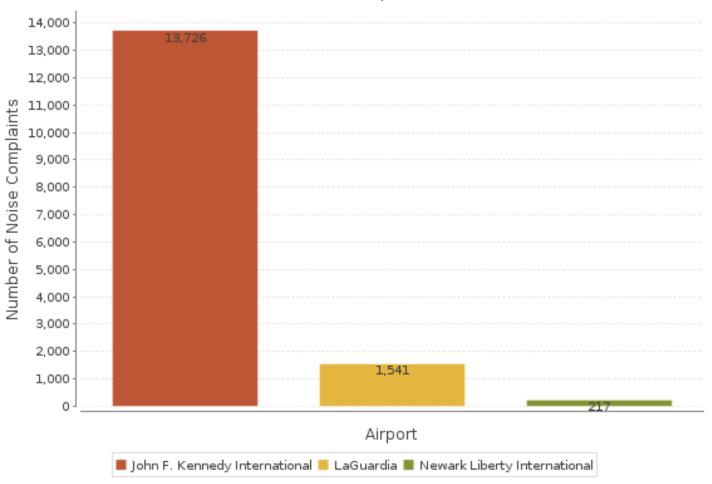
Number of Distinct Households: 88



## Third-Party App Complaints, by Airport – October 2018

#### MONTHLY - Complaints by Airport (via 3rd Party App)

Noise Event Date>='Oct 01 2018 00:00' and Noise Event Date<='Oct 31 2018 23:59'
Number of Noise Complaints: 15,484



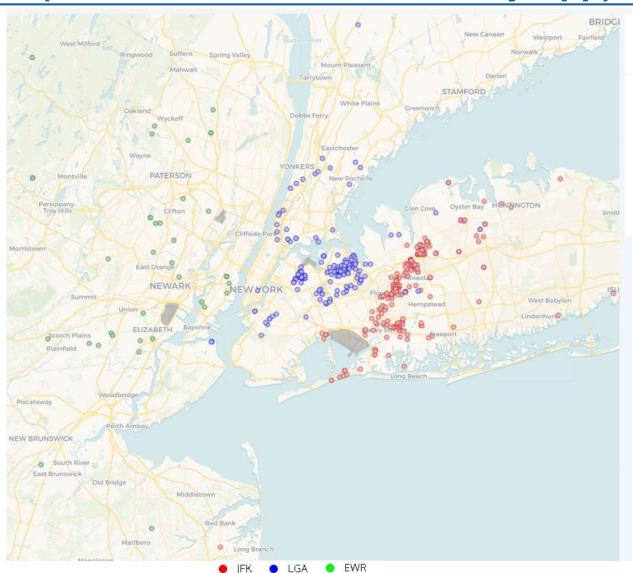
### Total No. of Complaints and Households – All Airports

Month	PA PlaneNoise (Complaints/ <mark>Households)</mark>	3rd Party App (Complaints/Households)		
November 2017	1,433/183	492/ <mark>3</mark>		
December 2017	1,366/150	6,260/ <mark>17</mark>		
January 2018	1,251/184	6,758/ <mark>20</mark>		
February 2018	1,832 <mark>/244</mark>	10,078 <mark>/23</mark>		
March 2018	1,234/166	6,403 <mark>/22</mark>		
April 2018	1,802/ <mark>225</mark>	9,492/21		
May 2018	2,769/ <mark>375</mark>	11,864/ <mark>25</mark>		
June 2018	2,526/ <mark>537</mark>	9,641/ <mark>30</mark>		
July 2018	2,409/455	9,654/ <mark>73</mark>		
August 2018	2,170/374	13,869/84		
September 2018	3,018/403	16,254/ <mark>90</mark>		
October 2018	3,020/405	15,484/ <mark>88</mark>		

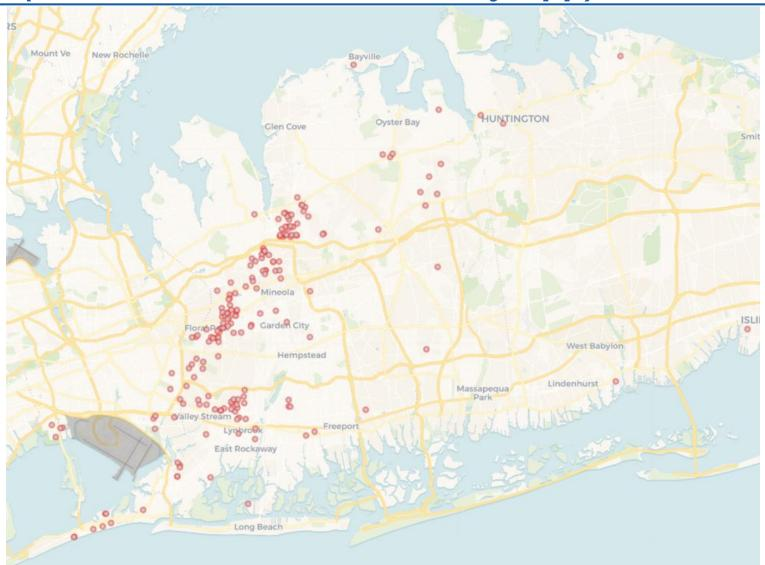
### Total No. of Complaints – JFK, LGA, and EWR

Month	JFK Complaints		LGA Complaints			EWR Complaints				
	PA PlaneNoise	3rd Party App	Total	PA PlaneNoise	3rd Party App	Total	PA PlaneNoise	3rd Party App	Total	
Nov, 2017	895	389	1,284	342	103	445	N/A			
Dec, 2017	828	6,064	6,892	360	196	556				
Jan, 2018	509	6,172	6,681	571	586	1,157				
Feb, 2018	847	9,507	10,354	786	571	1,357				
Mar, 2018	620	5,958	6,578	462	445	907				
April 2018	895	9,088	9,983	591	404	995				
May 2018	1,281	11,835	13,166	1,042	29	1,071				
June 2018	978	9,550	10,528	1,198	91	1,289				
July 2018	769	9,473	10,242	1,071	162	1,233	533	19	552	
Aug 2018	927	12,656	13,583	866	529	1,395	331	684	1,015	
Sep 2018	1,060	14,853	15,913	1,503	2,535	2,092	431	369	800	
Oct 2018	1,062	13,726	14,788	1,634	1,541	3,175	297	217	514	

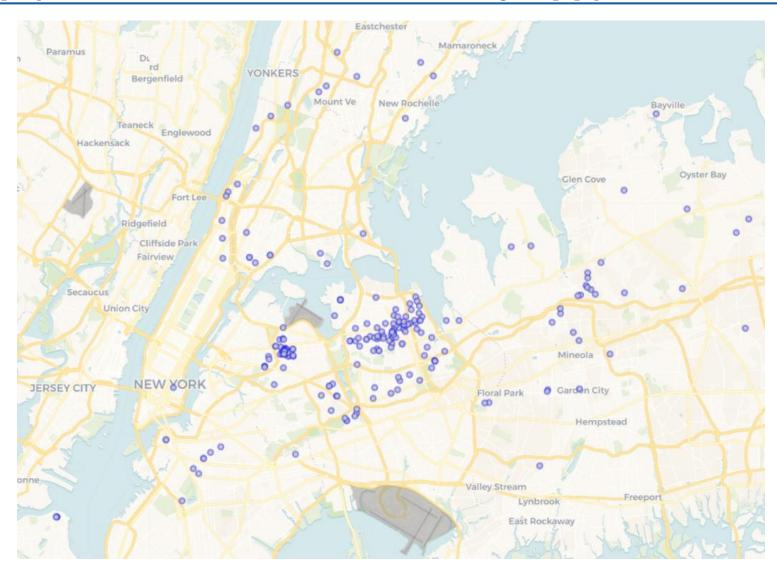
## October 2018 Households Locations Map – ALL Airports (PA PlaneNoise & Third-Party App)



# October 2018 JFK Households Locations Map (PA PlaneNoise & Third-Party App)



# October 2018 LGA Households Locations Map (PA PlaneNoise & Third-Party App)



# October 2018 EWR Households Locations Map (PA PlaneNoise & Third-Party App)

