

### Teterboro Aircraft Noise Abatement Advisory Committee 2018 Full Year Report

### **Gabriel Andino**

Manager Noise Abatement & Environmental Compliance

### **Michael Fiscus**

Asst. Manager Noise Abatement & Environmental Compliance Zachary Miller Specialist Noise Abatement & Environmental Compliance <u>Teterboro</u> <u>Aircraft</u> <u>Noise</u> <u>Abatement</u> <u>Advisory</u> <u>Committee</u>

January 23, 2018

#### Introduction

### **Old Business**

- 14 CFR Part 150 Study
- Rutherford Portable Monitor
- FAA Update (Representative may not be available due to shutdown)

### **New Business**

### Noise Abatement Manager's Full Year Report

- Aircraft Activity
- Noise Readings
- Noise Complaints
- Flight Crew Briefings
- Aircraft Noise Violations

### **Request for Aircraft Reinstatement**

### **General Discussion**

- Monthly Complaint Report Distribution
- Proposed By-Law Change

#### Presentation

Adjournment

<u>Teterboro</u> <u>Aircraft</u> <u>Noise</u> <u>Abatement</u> <u>Advisory</u> <u>Committee</u> TANAAC was established on February 26, 1987

The main purpose of the committee is to establish a meaningful dialogue between the airport community and the residential communities.

The primary goal was to enhance the quality of life of the residents of local communities while insuring the efficient operation of the airport.

#### TANAAC is Comprised of:

- Locally Elected Officials:
  - Mayors, State Assembly & Senate Members, and Members of Congress
- Duly appointed alternate members (Alternate members must have a letter from an official member on record appointing them as an alternate.)
- Bergen County Executive and Freeholder Chairperson
- Members of the Aviation Community
- Airport Manager FAA Tower Manager
- Fixed Base Operators and Heads of Corporate Flight Departments

One vote per member with the exception of the Airport Manager who will <u>only</u> vote in the case of a tie.

The general public may attend as observers of the proceedings.

A copy of the TANAAC Overview, Membership, Mission Statement, and By-Laws, can be found in the provided packet along with an Introduction to "Understanding Noise and its Measurement." Teterboro Airport Noise Abatement Rules: **Maximum Noise Levels:** 

<u>Runway 24:</u>

- 80 dB(A) Between the hours of 2200L and 0700L
- 90 dB(A) Between the hours of 0700L and 2200L

#### <u>Runway 01, 06, & 19:</u>

• 95 dB(A) All Hours

#### Helicopter Departure Routes:

• 95 dB(A) All Hours

If a departure from Teterboro is measured to be in excess of the Maximum Noise Level associated with the runway used for that operation, a violation shall be mailed to the owner of the aircraft.

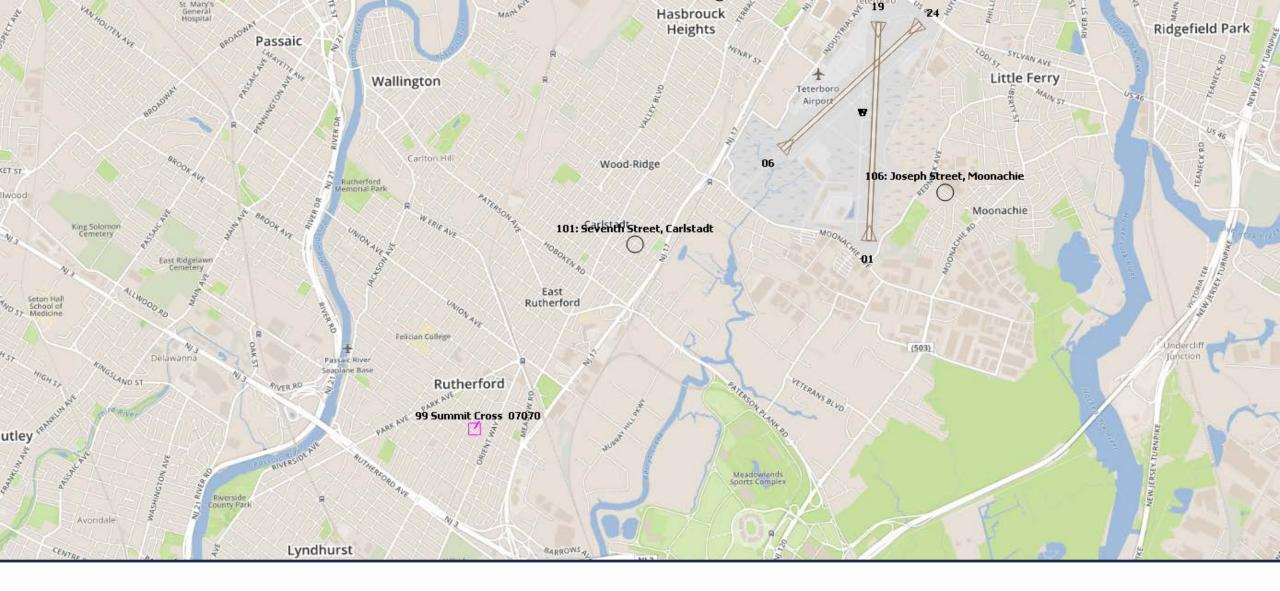
First and Second violations shall be kept for two years (from the date of the violation); upon the violations' second anniversary, it will be downgraded or expunged.

<u>A Third Violation</u> within a two year period results in the permanent banishment of that aircraft from future operation at Teterboro Airport.

## Old Business

- 14 CFR Part 150 Study
- Rutherford Portable Noise Monitor
- FAA Update (Representative may not be available due to Federal Government shutdown.)





### Rutherford Portable Noise Monitor

99 Summit Cross, Rutherford, Nj 07070

# New Business

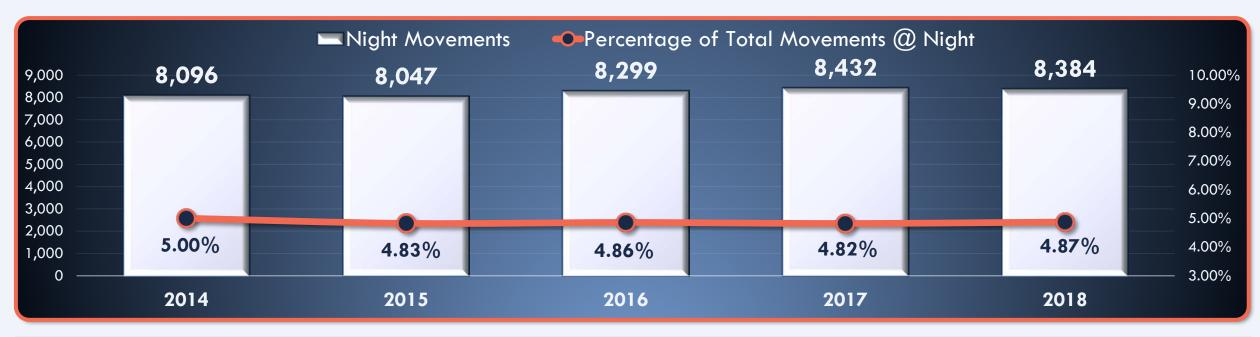


## Airport Activity Report Full Year 2018

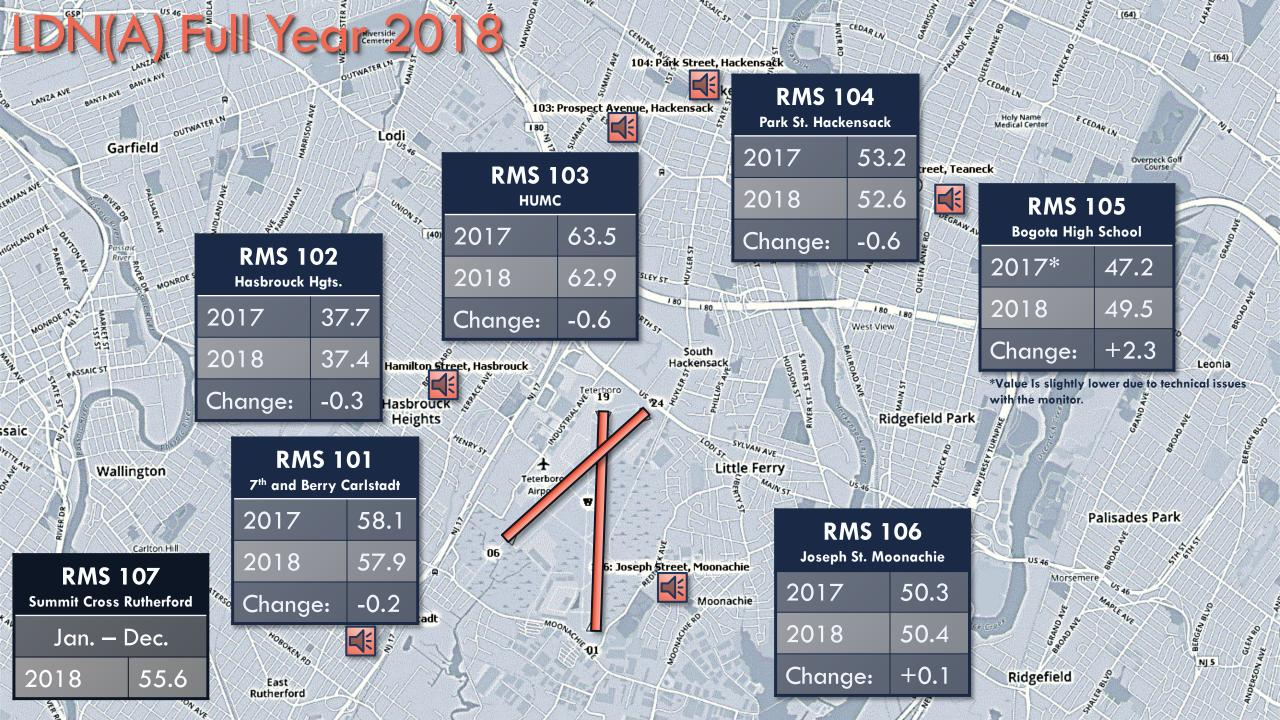
161,8	236	174,870 171,406 172,101									
2014		201	2015		2016		2017		2018		
	Movements					Change					
	2014	2015	2016	2017	2018	2014/2015	2015/2016	2016/2017	2017/2018		
PROPS	6,280	6,696	6,253	5,574	4,751	6.62%	-6.62%	-10.86%	-14.76%		
TURBO-PROPS	12,629	13,478	14,720	14,855	14,181	6.72%	9.22%	0.92%	-4.54%		
HELICOPTERS	8,192	8,856	11,497	9,757	8,118	8.11%	29.82%	-15.13%	-16.80%		
JETS	134,267	137,721	138,373	144,117	144,335	2.57%	0.47%	4.15%	0.15%		
TOTALS:	161,841	167,236	171,406	174,870	172,101	3.33%	2.49%	2.02%	-1.58%		

Total Aircraft Movements are Inclusive of Missed Approaches and Aborted Take-Offs.

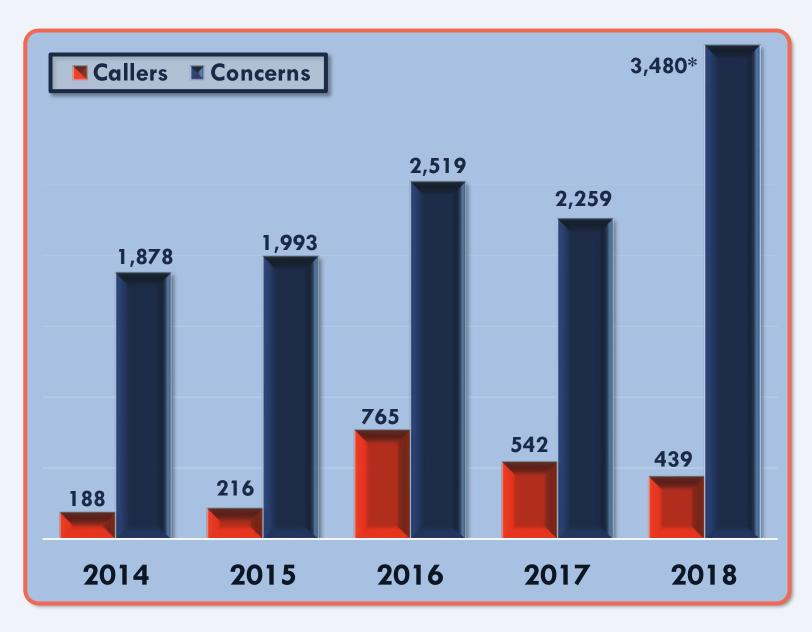
### Airport Activity Report Full Year (11:00p.m. - 6:00a.m.)



Year	Night Time Aircraft Movements:	<b>Total Aircraft Movements:</b>	% of Total Movements at Night:
2014	8,096	161,842	5.00%
2015	8,047	166,751	4.83%
2016	8,299	170,843	4.86%
2017	8,432	174,870	4.82%
2018	8,384	172,101	4.87%




## Noise Complaints Full Year - 2018



\*Increase Reflects Complaints Logged by Third Party Sources.

### Noise Complaints: TANAAC Members Full Year 2018

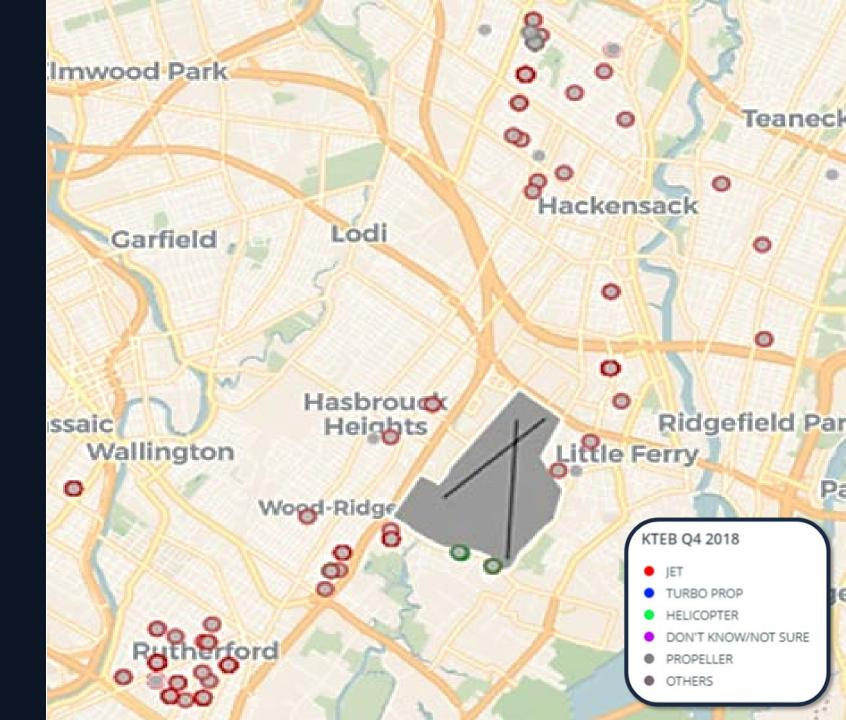


## Noise Complaints: Non-TANAAC Members Full Year 2018

City	Callers	Concerns	City	Callers	Concerns	City	Callers	Concerns	City	Callers	Concerns
Allendale	5	299	Hawthorne	2	2	N. Bergen	1	1	Suffern	5	17
Belleville	1	1	Hillsdale	8	42	Nutley	6	8	Unspecified	10	10
Bloomfield	5	7	Ho-Ho-Kus	3	5	Oradell	4	70	Upper Montclair	2	7
Boonton	1	1	Islip	1	1	Paramus	10	37	Waldwick	3	5
Cedar Grove	4	16	Lodi	2	2	Park Ridge	2	5	Washington Twp.	9	10
E. Rutherford	4	6	Lyndhurst	4	126	Passaic	1	9	Watchung	4	5
Englewood	5	5	Mahwah	9	45	Pompton Plains	2	5	W. Milford	1	1
Florham Park	1	2	Maplewood	1	1	Ramsey	9	14	W. New York	1	2
Franklin Lakes	1	1	Marlboro	1	1	Ridgewood	1	2	Westfield	3	6
Glen Ridge	4	10	New York	1	1	Saddle Brook	2	2	Westwood	7	8
Glen Rock	2	2	Newark	4	16	Short Hills	1	1	Woodcliff Lake	7	34
Hardyston	1	1	N. Arlington	1	3	Stockholm	2	4	Wyckoff	2	9

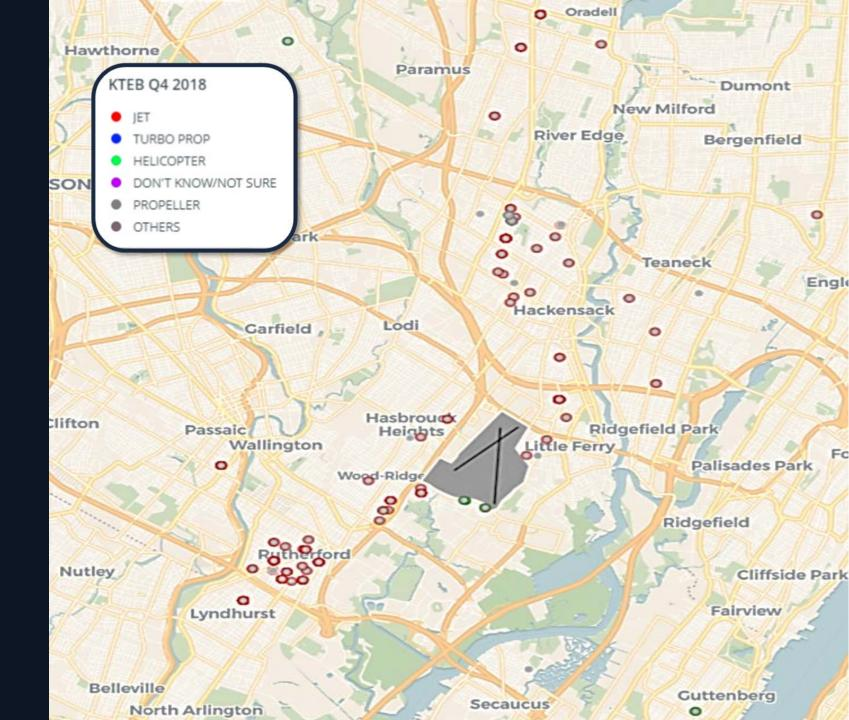
# Local Complaints

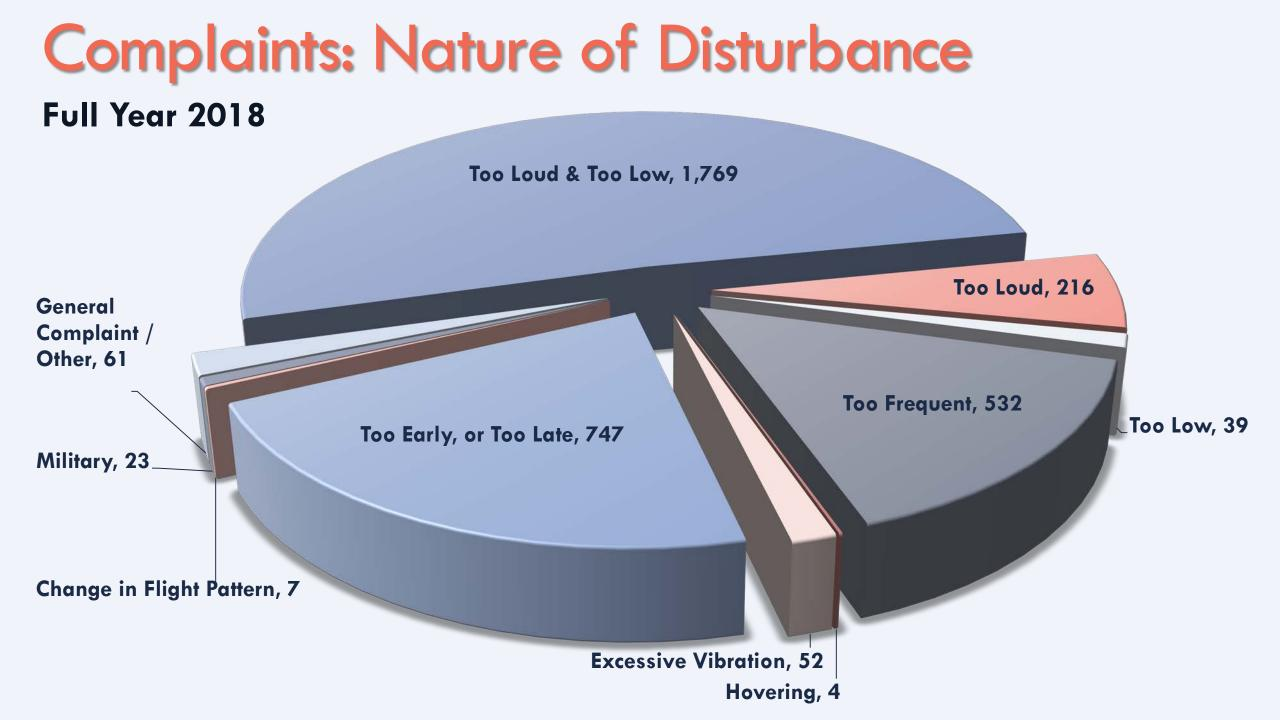
4<sup>th</sup> Quarter 2018



# Regional Complaints

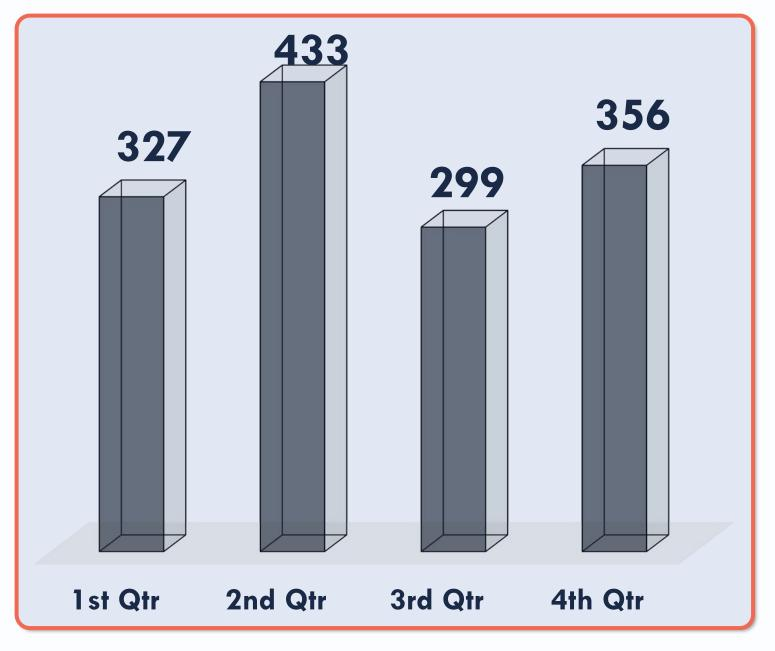
4<sup>th</sup> Quarter 2018





## Flight Crew Briefings

Full Year 2018



Total Flight Crew Briefings = 1,415

## Noise Violations

Full Year 2018





Thank You For Your Attendance

The Next TANAAC Meeting is Scheduled For:

Wednesday

April 24, 2019

at 7:00p.m.