

# 2019 Trade Statistics



# Tonnage

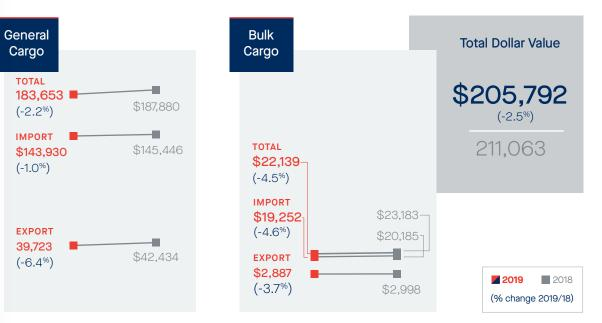
(Thousands of Metric Tons)



Bulk Cargo		All Cargo
TOTAL 45,125 (3.5%) IMPORT 38,751 (3.5%)	43,582 37,458	<b>86,215</b> (1.6%) 84,833
<b>EXPORT</b> <b>6,374</b> (4.1%)	6,124	<b>2019</b> 2018 (% change 2019/18)

# Value

(Millions of U.S. Dollars)



# TEUs

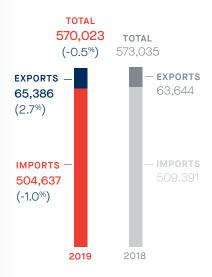


2019

2018



### Vehicular Trade




#### Market Share, Loaded & Empty TEUs (North Atlantic)

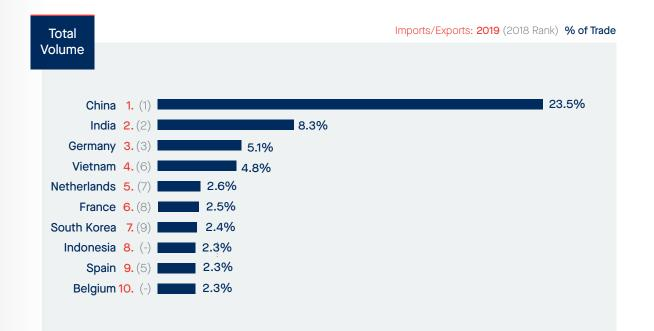


#### Source: PONYNJ Terminal Operator Data \*\*\*New Vehicles Only

Source: AAPA



# Leading Trading Partners



oort ume		<b>2019</b> (2018 Rank)	% of Trade	xport olume	<b>Rank</b> (2018	8 Rank) <b>% of Trade</b>	¢
China	<b>a 1.</b> (1)		28.5%	India	<b>1.</b> (2)	12.3%	
India	<b>2.</b> (2)	6.8%		China	<b>2.</b> (1)	10.2%	
Italy	<b>3.</b> (4)	5.8%		Germany	<b>3.</b> (4)	4.5%	
Vietnam	<b>4.</b> (5)	5.6%		Netherlands	<b>4.</b> (-)	3.7%	
Germany	<b>5.</b> (2)	5.4%		United Arab Emira	<b>5.</b> (9)	3.6%	
France	<b>6.</b> (6)	3.0%		Belgium	<b>6.</b> (6)	3.6%	
Turkey	<b>7.</b> (8)	2.6%		Indonesia	<b>7.</b> (5)	3.5%	
Thailand	<b>8.</b> (-)	2.4%		United Kingdom	<b>8.</b> (8)	3.2%	
outh Korea	<b>9.</b> (-)	2.4%		Georgia	<b>9.</b> (-)	2.6%	

Source: Datamyne, PIERS

South

Spain 10. (-) 2.4%

Import Volume

Vietnam 10. (-) 2.6%

# Leading Growth Trading Partners

(Based on TEUs)



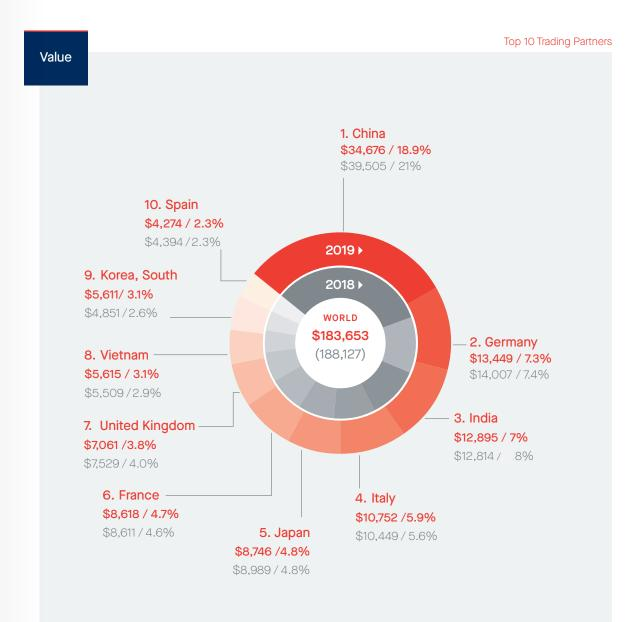
Among Top 20 Countries by Volume

Among Top 25 Countries by Volume Source: Datamyne, PIERS



#### Share of Total U.S. General Cargo

(Millions of US Dollars)

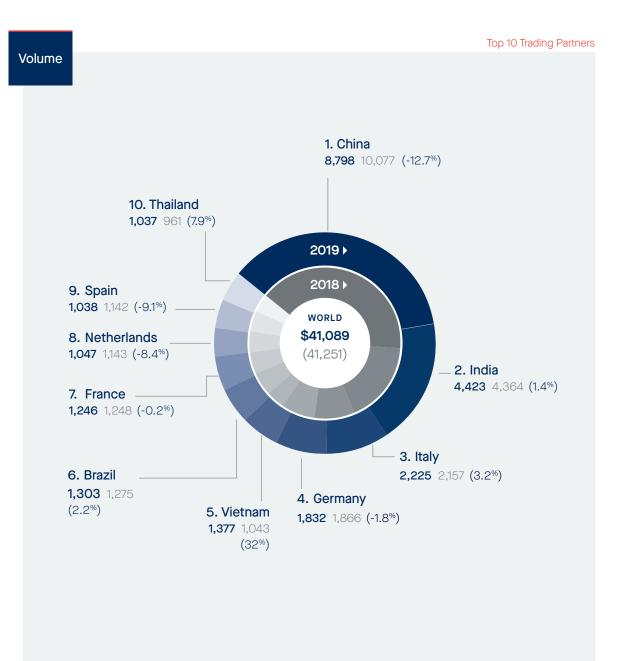


2019 / % of U.S.


2018 / % of U.S.

Source: U.S. Dept of Commerce, Bureau of Census (GTA)

#### (Thousands of Metric Tons)



**2019** 2018 (% change 2019/18)



### **Major Commodities**



2019

(% change 2019/18)







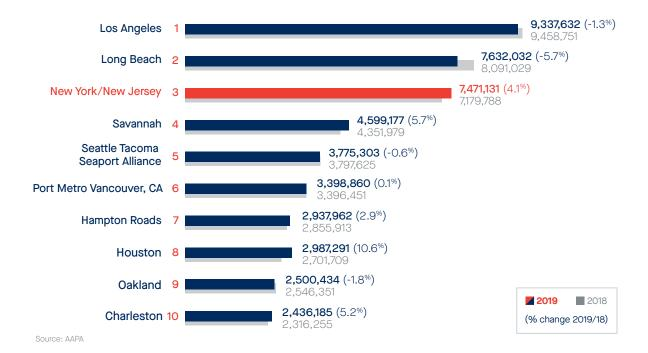
Source: Datamyne, PIERS





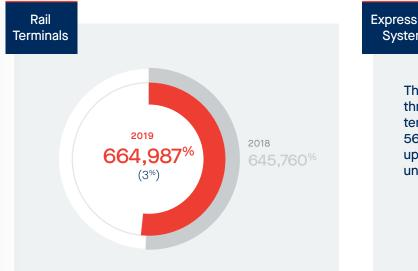
### 2019 Port Volume Rankings

(Top 10, U.S., unless otherwise noted)




### 2019 Express Rail Rankings

(Thousands of Metric Tons)



#### ExpressRail System

The Port Authority's three on-dock intermodal terminals handled 567,649 containers in 2017, up 5.1% from the 540,149 units handled in 2016.





4 World Trade Center 150 Greenwich Street, 17th Floor New York, NY 10007

The Port is a facility of the Port Authority of NY & NJ

1-888-PORTNYNJ www.portnynj.com ⊚ y @portnynj